HYUNDAI SMART BOARD a

The Android Smart Board

Index



1. Introduction (Product)



2. Product Key Features



3. Key Strengths



3.1-7 Functions

1. Introduction

HYUNDAI Smart Board α (Size Options)

65 inch



75 inch



86 inch



Specification

Panel			
Resolution	Viewing Angle (H/V)	Brightness	
3840 X 2160 pixel @ 60Hz	178° / 178°	65" - 450cd/m ² 75	" - 450cd/m ² 86" - 400cd/m ²
Touch System			
Accuracy	Response rate	Touch point	
±1 mm	⟨ 10 ms	Windows - 20 Points	Android - 10 Points
Android System			
Main Chipset	CPU	GPU (3D)_	OS
MSD6A848-K8A	ARM Cortex A53 1.5GHz Quad Core	Mali - G51	Android 8.0.0


HYUNDAI IT CO., LTD.

2. Product Key Features

HYUNDAI Smart Board α

Combined Brand Identity

1



2.



Booting Logo

HYUNDAI Interactive board Logo (Changeable with partner brand)

02

01

Product Logo

HYUNDAI Logo at the bottom front center engraved and completed with metal sticker.

(Changeable with partner brand)

3. Key Strengths

HYUNDAI Smart Board α

Summary of Strengths

Android 8.0

- ✓ Use internet, and modifying office files without PC
- ✓ Experience overwhelmed speed
- Enjoy interactive communication with your mobile devices

Writing Board - SW

- ✓ Dual Pen mode with Palm Eraser
- ✓ Writing on the 2 or 3 split screen at the same time
- ✓ Link with others: Use QR CODE
 Use Personal Cloud

Functions

- ✓ Product Security function Password and Source lock
- **Quick and Easy Floating Menu**
- Write directly on the screen with Over-lay function

HYUNDAI IT CO., LTD

3-1. Functions

HYUNDAI Smart Board α

MAIN Menu, UI



- Black Board
 - Writing program Blackboard Meeting mate (annotator) as shortcut icon
- Use Android App and Set-up functions
 WPS Office, Search, File, Help, Set up & Etc.,
- FILE

 Managed internal or external files

 Picture, Music, Video, and office files
- 04 INTERNET

 WEB Search

3-2. Continued

HYUNDAI Smart Board α

Hardware Features - Front & Dual Pen









POWER / Android Control button

It comes with Remote control IR receiver, Power button, Android launch & configure, and Volume buttons.

02

DUAL PEN

3MM/8MM (Two sided)
Using 3MM/8MM, two sided pen with different colored writing. Also, 8MM side can used as accurate eraser.

03


External input sources on Front side

When external PC or Android set top connects, it automatically recognizes Video and USB input then supports Touch functions.

3-3. Continued

HYUNDAI Smart Board α

Hardware Features - Backside



OPS SLOT MAIN: OPS SLOT

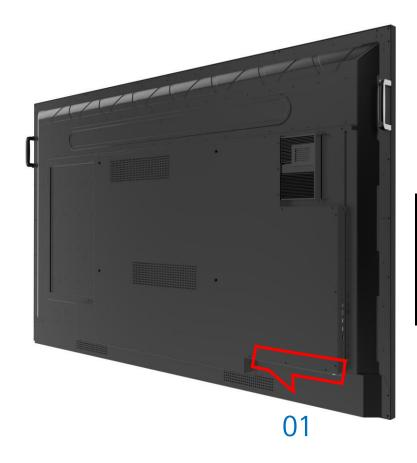
INPUT SOURCES (SIDE)

HDMI 1&2, DP, ANDROID Version.
USB 2.0 x 2EA, Touch USB, SPDIF, HDMI OUT

3-4. Continued

HYUNDAI Smart Board α


Hardware Features - Backside





Bottom-Input sources

LAN 1&2, RS232, COMPONENTS, COPOSITE IN/OUT, AUDIO OUT, PC OUT, PC(VGA) INPUT



3-5. Continued

HYUNDAI Smart Board α

Blackboard





Black (Background) / Simple View for UI

- Intuitive & natural new style wallpapers as Blackboard and easy to use Writing menu such as Shortcut keys.
- Import additional wallpaper on your own style.

3-6. Continued

HYUNDAI Smart Board α

Application MENU





Writing supports APP

Easy installation with Android Version.

Pre installed APP for writing supports
WPS Office - Word, PPT, and Excel
Sol mail - Email Client
iMirror - Screen share for only iPhone
EshareSever - Interactive mirroring software
Cloud - Personal cloud (google drive, one drive)
Set up - All system

3-7. Continued

HYUNDAI Smart Board α

SIDE MENU





SYSTEM SETTING
CONVERT SOURCES
QUICK FUNCTIONS
Status of open files
Launching HOME
Previous screen
Writing mode
(Short-cut)

HYUNDAI SMART BOARD α Functions

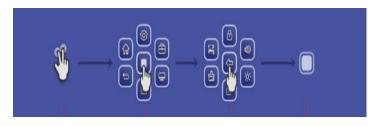
Same functions as Android menu button, and can call frequent used functions.

PC Input screen can also operating on Android Version, and it's available when the Window is even running.



Left bottom (Short-cut)

HELP Keys Volume (+/-) Floating Menu



THANK YOU!

HYUNDAI IT CO., LTD.

www.hyundaiit.com